#### MAHATMA GANDHI COLLEGE THIRUVANANTHAPURAM

#### **CRITERION:5 – KEY INDICATOR: 5.1**

5.1.2 Capacity building and skills enhancement initiatives taken by the institution include the following 1. Soft skills, 2. Language and communication skills, 3. Life skills (Yoga, physical fitness, health and hygiene), 4. Awareness of Trends in Technology

SI.	Name of the capacity development and skills	Date of implementation	Number of	Name of the agencies/consultants involved with	Category
No.	enhancement program	(DD-MM- YYYY)	students enrolled	contact details (if any)	g,
		2019	-20	·	
1	Terrarium making	2019-2020	50	Dept. of Botany in association with IQAC	Soft Skills
2	Soft Skill Development in Budding, Grafting, and Layering Techniques	2019-2020	50	Dept. of Botany in association with IQAC	Soft Skills
3	The Student Blog, an online platform initiated by students	Mar-20		Dept. of Physics in association with IQAC	Soft Skills
	SVEZDA 2019 – Celebration of World		10		Language and Communication
4	Space Week	09-10-2019	18		skills
				Dept of Sociology & KANTHARI INTERNATIONAL NGO: AN INTERNATIONAL INSTITUTE FOR TRAINING AND	Soft Skills
5	WORKSHOP ON TIE AND DYE	13-07-2019	27	LEADERSHIP, VELLAYANI, TVPM	
				Dept of Zoology & Sreeraj Parakkal,Bishop Jerome Institute,,School of Engineering	Soft Skills
6	Taste the Magical Power of success	19-08-2019	48	,Kollam	
				Dept of Zoology & Manoj.R,Mahatma	
7	<b>Programme on Health and Fitness</b>	15-01-2020	25	Gandhi College, Thiruvananthapuram	Life Skills

	BASIC CONCEPTS OF LANGUAGE				Language and Communication
8	SKILL(MAL)	02-09-2019	55	Dept of Malayalam in association with IQAC	skills
					Language and Communication
9	SAMSKRITHAPARICHAYA (SANSKRIT)	03-12-2019	20	Dept of Malayalam in association with IQAC	skills

#### MAHATMA GANDHI COLLEGE THIRUVANANTHAPURAM

#### DEPARTMENT OF BOTANY

#### TERRARIUM MAKING PROGRAMME

In our commitment to promoting sustainable practices and creative initiatives, we are excited to announce a workshop on "Terrarium Making". Explore the enchanting world of miniature ecosystems at our Terrarium Making workshop. Join us to learn the art of crafting vibrant and self-contained plant habitats, bringing a touch of nature into your living space.

Resource Person: Dr. Remya Krishnan, Assistant Professor Botany, NSS College, Cherthala. Date: 9<sup>th</sup> July 2019 Time: 1.30 PM Venue: B Sc. Botany Lab (MG College, TVM)

١

#### Report

#### Introduction:

Terrariums are self-contained miniature ecosystems that provide a natural habitat for plants and sometimes small animals. The purpose of this report is to document the preparation of a terrarium in Mahatma Gandhi College. The programme was conducted by Dr. Remya Krishnan, Assistant Professor Botany, NSS College, Cherthala, in the BSc. Botany Lab at 1.30 PM. 49 students attended the programme. The terrarium was designed to serve as an educational tool and a visually appealing addition to the college's environment.

#### **Objectives:**

•

The main objectives of preparing the terrarium were as follows:

- Create a sustainable ecosystem within a glass container.
- Promote environmental awareness and educate college students about the importance of ecosystems.
- Enhance the aesthetic appeal of the college environment.

#### Materials Used:

The following materials were used in the preparation of the terrarium:

- Glass container
- Gravel: Used as a drainage layer.
- Activated charcoal: To filter the water and prevent odours.
- Potting soil: Provides nutrients for plant growth.
- Various plants: Chosen for their compatibility and ability to thrive in the terrarium environment.
- Decorative elements: Rocks, pebbles, and other natural elements for aesthetic purposes.
- Spray bottle: Used for watering the terrarium.
- Tools: Trowel, gardening gloves, and a small rake for planting and arranging the terrarium.

Methodology: The terrarium was prepared following these steps:

Step 1: Container Preparation:


• The glass container was thoroughly cleaned and dried to ensure a clean environment for the plants.

Step 2: Layering:

- A layer of gravel was added to the bottom of the container to facilitate drainage.
- Activated charcoal was then placed on top of the gravel layer to prevent water stagnation and odors.
- A layer of potting soil was added on top of the charcoal to provide nutrients for plant growth.







Step 3: Plant Selection and Placement:

- A variety of plants suitable for terrarium environments were selected, considering their light and humidity requirements.
- The plants were carefully arranged within the container, taking into account their growth habits and visual appeal.

Step 4: Decoration:

• Decorative elements such as rocks, pebbles, and natural elements were added to enhance the visual appeal of the terrarium.


Guidelines:


- Step
   5:
   Maintenance
- A set of maintenance guidelines were created and attached to the terrarium, providing instructions on watering, light requirements, and other essential care instructions.
- The guidelines were designed to educate and engage college students in the process of maintaining the terrarium.



#### **Results and Discussion:**

The prepared terrarium serves as an eye-catching addition to the college environment. It provides an opportunity for students to learn about the importance of ecosystems and the interdependencies of plants and animals. The terrarium also adds a touch of greenery and natural beauty to the surroundings, contributing to a more pleasant atmosphere on campus.





#### **Conclusion:**

The preparation of the terrarium in Mahatma Gandhi College was successfully completed, meeting the objectives of creating an educational and visually appealing display. The terrarium serves as a valuable tool for educating students about ecosystems and promoting environmental awareness. It is hoped that this initiative will inspire students to appreciate and care for the natural world.

#### **Recommendations:**

- Regular monitoring and maintenance of the terrarium should be conducted to ensure the health and well-being of the plants.
- Consider organizing workshops or educational sessions to provide students with a deeper understanding of terrariums and their role in the environment.
- Explore the possibility of expanding the terrarium collection or incorporating other forms of indoor gardens to further enhance the college environment.



- TING I I I I I I I I I I I I I I I I I I
30 Anatha A Marine. Stratte
PARTICIPANTS AND
30. dection: 8.6. Leden -
S.l. No: Name 78 provide Signature
ABUTA CONTRACTOR
1. AKHUL A.S. A.S. ONER ARhibi
The Menter of Menter Ch. 13. 6
3. Gokal Gopisath Broken Children Children
1 TASMIN S.K L.M. WILLAND dasmin
a CIMA Depenila DISAIN GIDRALIN CERCIA
MIN ANT 2 M. DORNAN NEED
J-SOORYA SURESH M. 10812 SOORYA
8 - Rishner A-S. mind and Thehres
9. Manimal Binu appille addict themal
2. Anumol Donil and My Ashivets
10: Altwather Kenner M. Ashiets
- Upping
13. Bubhen B V. L. Harbling
14:12 Bruchhi B.L 19119 and Quebhi
15 Pacal Chandran C. Citat Bakat
16: Ardia, J.S. 2. and 2 Danie Jul 1 Actor
17. Aiewarep. M.S. Churyt
Allhon
19. Atbirg. S.J Albirg. S.J
20. Malavika. S molent

- 14		
(1	LERRARIUM MARIN	7
Sl. NO	Name	Signature
21.	Shilpa, k.V	olulpe
22.	Vaishbav. V.L	Vaistman
23.	Abbilith Kumar. A.V	ABRAT
24.	Amal. G. Krishnan	the start
25.	Ananditha.D	Dirando.
26	Aparpa. SD	kune
27.	Kasthika Dohan	- Gradting
28.	Navya. B.S	Mayof2
29.	Sufana Noushad	Abanya.
30.	- Makha A. Maire.	Anakhe
31.	Asya A: Barringag	And
32.	Lechnoi. S.S.	Lechoni-
33.	Arsmanya. S.P man	22.00
34.	Alsmarya. S	Aiswazya
35.	Arsho . S.A 2A	WIII Wester
364	Devendu . B.S.	Devende
17:48	Jany C.S. Mongap 1	Canut
38.	- Parvathy. M.J X. 2 Min	
1.39.	Intersaid. M.R. 10 20	enonleza-
-403	LADARDA. M.S. T.M.	Hy Aname)
-41	Suzaj. M. HEASTING AV	h Dray -
42.0	Realing Bain. 8.12 vic	de alle alle
43.	withikhitha Miayap, unig to	Wildtha in
1-A- AL	Maujenia . Reishnan R. 9.11	Mainpoon
HE	hokal, A.S.	Gokot 11
en 146.	Anuja. T.L. M.	Nithe SI .
0 by	Tolugar I and	And it
42:	Aniima, Binoistic and	Antime
10		PGD
44, 1	21 Pooja Ajeth, Marchment	inder i
50.	Mohammed Shap S	to open til
-51	AND	
	2.110	LIMAR SI

## MAHATMA GANDHI COLLEGE THIRUVANANTHAPURAM



## DEPARTMENT OF BOTANY Soft Skill Development in Budding, Grafting, and Layering Techniques

Join us for our Budding, Grafting, and Layering Techniques

Technique session to delve into the art of gardening and leam combine how to diverse plant species for increased resilience and growth. Come along to learn the techniques of effective grafting and to explore the endless possibilities of plant multiplication.

Date: 4<sup>th</sup> October 2019

Time: 2.30 PM

Venue: B Sc. Botany Lab (MG College, TVM)

Resource Person: Dr. Meenu Krishnan V G, Assistant Professor Botany, NSS College, Cherthala.

#### Soft Skill Development in Budding, Grafting, and Layering Techniques

#### **Introduction:**

The budding, grafting, and layering workshop for botany students was conducted with the aim of providing hands-on training on various propagation techniques. The workshop for 50 students focused on enhancing the practical skills of the participants and deepening their understanding of plant propagation methods was led by Dr. Meenu Krishnan V G, Assistant Professor Botany, NSS College, Cherthala.

. The event aimed to equip botany students with the knowledge and skills required for successful propagation of plants through budding, grafting, and layering.

#### **Objectives:**

To familiarize students with the principles and techniques of budding, grafting, and layering. To develop the practical skills necessary for performing these propagation methods. To understand the advantages and limitations of each technique. To promote awareness of the importance of plant propagation for horticulture, agriculture, and conservation purposes.

#### **Workshop Structure:**

a. The workshop began with an introductory session, where the participants were given an overview of the three propagation techniques: budding, grafting, and layering. The importance of these methods in plant propagation and their applications in different contexts were discussed.

b. Theoretical sessions were conducted to provide in-depth knowledge about the principles, tools, and materials used in budding, grafting, and layering. Various plant species suitable for each technique were also highlighted, along with their specific requirements.

c. Hands-on practical sessions formed the core of the workshop, allowing participants to practice the techniques under the guidance of experienced instructors. The students were divided into smaller groups to ensure individual attention and proper supervision during the practical exercises.

d. Each participant was provided with the necessary equipment and materials, including budding knives, grafting tape, rooting hormone, pots, and appropriate plant cuttings for layering.

e. The practical sessions covered the following activities:

• **Budding:** Participants were instructed on different budding methods such as Tbudding and chip budding. They learned how to select appropriate rootstock and scion, make precise cuts, and secure the buds in place using grafting tape.

- **Grafting:** The participants were trained in whip-and-tongue grafting and cleft grafting techniques. They learned about the compatibility of different plant species and practiced making graft unions using proper alignment and wrapping techniques.
- **Layering:** The workshop included demonstrations and hands-on experience in air layering and simple layering. Participants learned how to select suitable branches, wound them, apply rooting hormone, and secure the layer with a growing medium and protective covering.

#### 4. Expert Guidance:

The workshop benefited from the expertise of experienced horticulturists and botanists who served as instructors. They shared their knowledge, insights, and practical tips with the participants, ensuring a comprehensive learning experience. The experts provided individual feedback and guidance during the hands-on sessions, assisting the students in overcoming challenges and improving their technique.

#### 5. Conclusion:

The budding, grafting, and layering workshop for botany students proved to be highly informative and valuable. The participants acquired practical skills in these propagation techniques and gained a deeper understanding of their application in horticulture and plant conservation. The hands-on nature of the workshop enabled students to develop confidence in performing these techniques independently.

#### 6. Feedback and Evaluation:

Participants were given feedback forms to evaluate the workshop. The feedback received was overwhelmingly positive, with participants expressing their satisfaction with the knowledge gained and the quality of instruction. Suggestions for improvement included incorporating additional advanced techniques and extending the duration of the workshop.

#### 7. Future Considerations:

Based on the success of this workshop, it is recommended to conduct similar events regularly to further enhance the practical skills of botany students. Moreover, it would be beneficial to organize advanced workshops focusing on specific aspects of plant propagation, such as grafting of rare plant species or specialized layering techniques.

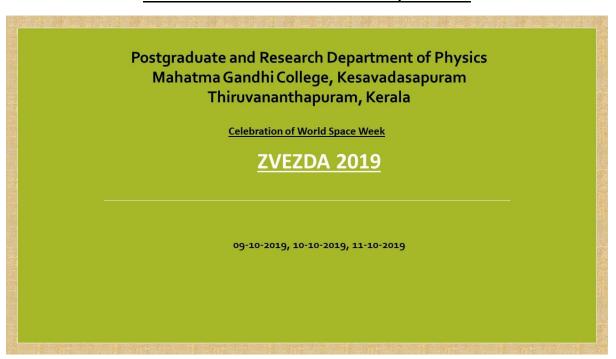
Overall, the budding, grafting, and layering workshop provided an enriching experience for the participating botany students, equipping them with valuable skills and knowledge that will contribute to their academic and professional growth in the field of botany and plant propagation.



Pasticipants				
Sl.	NO:	Name.	Signature	
	1.	Apaspa . B	Apasura	
	2.	Apasna. S.B.	April	
	3.	Bajina. S.S.	loyur.	
	4.	Prabha. J.	Haz .	
	5.	Malavika. S.	Mar.	
	6.	howsipalya . B.S	Cross-	
	7.	Naishnay. B.L.	Vovehan.	
		Abi : the kunas,	Abhyme	
	9.	Althisami . R.S.	Aller	
1 1.11	and the second second second second	Andna. J.S.	Ard	
	11-	Dhapa Krishpa . R.R.	Share .	
	12 .	Degbaroth A	Nachmales	
	13	Bricha J.S	Arche	
	14 5	Sugent R	Supp-	
1			Parys.	
	16	Tecyon N Jeona Manukesh	Joeins	
	14	Granger Mr. S	Comes-	
T	18	Oswathi K.	Dementhi	
T		Aryananotha S. T	Drynnel	
2	0	Anumol Bina	Amont.	

	3l. no:	Name	Senation
	al. no.	, uume	Signature
		Martin Const	(A) Co
3.	21	Vaisbak . R. Nais	Quality
		SURYA SCIRESH	Surge . Derector .
	23	Akhila B.S.	Abbinori.
	25	Abhienni A.R.	Simi
	26	Bimi M.g	Sugar
	27	Sangertha S.R	Royetter.
-	2.8	NIKHILAN . A	Danala
	29	Devendu B.S	
		Jeoja isjith Anooja T.L	Docyc
	30	Anonja cl. L	Demos
	31	Aswani Nima Nais	Cruchio
		Greesbona G.S. Naiz Railas Alath H	thalig
	33 34	Reiter Math H	Paramething
	1 /	Pagameswar V.A.	- Taranentos
	35 36	Saina Saifuelien Soorye eut 3	Calha .
	37		Sandtantay
	38	Southe Raj L. Kaishne M.R	Karshing.
	39	Phanakorishna R.B.	- Thomas
	40	B. Kartbika Krisboan	Kouthites
		Apandhitha D	Andal
	41	Alphiami R.S	Abhorani
	42		
	43	Neetbur M.T	Noethy-
-	44	Jasmin 3.16	henry
	45	ANJAND S.S	Anjang.
	4-6	Angana k	Dryank
	47	Reventhy B.R.	- Lendhy-
	48	Subing B	Subina
-	49	Rabul chandlan CS	Palul
1	50	VISHNA HORI H	Verham
	-		

#### Department of Physics, Mahatma Gandhi College



ZVEZDA 2019 – Celebration of World Space Week

The World space week of the year 2019 was observed by the Department of Physics with various activities by students.

#### Trip to VSSC:

A study trip to Vikram Sarabhai Space Centre was conducted on 09-10-2019. Two KSRTC buses were hired for the transport. The students visited the Space museum and witnessed the launch of a sounding rocket. A quiz competition based on the visit was conducted in the VSSC premises on the same day by the students.

#### Mobile Science Museum in Campus:

The mobile science exhibition unit of Kerala State Science and Technology Museum was hired to be host in the campus on 10<sup>th</sup> and 11<sup>th</sup> of October 2019. Inaugurated by hon. Principal, the facility was enjoyed by students and staff of the college.



The Quiz in VSSC Campus



Mobile Exhibition van in College campus

#### Science Exhibition:

A science exhibition was conducted in College Auditorium with posters, still models, working models etc. prepared by the students. As part of that a poster-making competition with the topic 'Moon: Gateway to the Stars' was conducted. The session got overwhelming reception from the student and teacher community. The students involved in the volunteering on the science content delivery got a good opportunity to improve their communication skills.




#### Movie Discussion:

A session on discussing various scientific aspects in popular movies was conducted on 11-10-2019. Various clips from different movies were shown and participants were asked to comment on the scientific accuracy of the content. The program was helpful in enhancing critical and analytical skills in students.

## **Department of Physics**

#### A report on Student Blog: Phusis

The Student Blog, an online platform initiated by students from March 2020 and managed by department of physics MG college, is a hub for creative expression and critical thinking, sharing ideas, perspectives on different kind of topics and broadening their horizons of thinking capacity.



The Student Blog showcases a wide array of content, including articles, poetry, short stories. Students contribute to the blog, covering subjects such as science, literature, technology, social issues, and more. This diverse content creates a dynamic space that appeals to a broad audience, promoting inclusivity and diversity of thought. Through the blog, students have the opportunity write about their topics of personal interest, enabling them to explore subjects beyond the confines of the curriculum. It serves as a complementary platform to formal education, fostering lifelong learning and curiosity.

The blog empowers students to share their thoughts and opinions openly, encouraging them to voice their ideas without fear of judgment. By providing a platform for expression, it nurtures confidence, communication skills, and critical thinking among the student contributors. Students from other department has also informed their interest to write in the blog due to it's impact.

The Student Blog continues to stand as a brand of the power of student-driven initiatives in promoting creativity, expression, and community engagement. They have created a supportive community where students interact, collaborate and exchange feedback on each other's work. By providing a platform, the blog empowers students to become confident, articulate, and socially aware individuals.

Blog URL: <u>https://phusismgc.wordpress.com/</u>

### DEPARTMENT OF SOCIOLOGY, MAHATMA GANDHI COLLEGE

#### **ONE DAY WORKSHOP**

The Department of Sociology conducted a skill development one-day workshop on Tie and Dye on 13<sup>th</sup> August 2019 in association with Kanthari, an international NGO.



#### **<u>REPORT OF THE PROGRAM</u>**

A soft skill development workshop of Tie and Dye organized by the Department of Sociology, Mahatma Gandhi College, Kesavadasapuram in association with Kanthari, an international NGO. It was held on 13<sup>th</sup> August 2019 from 10.30 am to 3.30 pm. The workshop had an inaugural session which started with a prayer and one minute of silent "Acharyanusmaranam".Dr. Sarita R, Co-ordinator of the program welcomed the audience and explained the importance of skill development in present society. Dr.Subalekshmi G.S. Assistant Professor, Department of Sociology, gave an insight into the relevance of Tie-Dye and gave a brief about the workshop. She said that tie and die are not only used in garments but Tie Dye Sandals and Heels to boots are seen in fashion. The presidential address was delivered by the principal Dr. Anil Kumar. The resource person of the workshop was Ms. Bosede Nwachi, an instructor from Kanthari. She described the process of tie-dye that could be used to create a wide variety of designs on fabric. She taught techniques to make dyes at home and also the ways to spread the colors in clothes by tying them. She also provided opportunities for the students to experience everything by themselves. Everyone was very much interested in the workshop as they got to do things on their own. The workshop came to an end with the vote of thanks proposed by Bharathi Prasannan, a student of 1st DC Sociology.





Sl.No	Name of the Participants	Designation
1	Dr. Sarita R	Assistant Professor
2	Dr. Subalekshmi G. S	Assistant Professor
3	N K Sunil Kumar	Assistant Professor
4	Adarsh G. M.	Student
5	Aswin R.K.	Student
6	Bharathi Prasannan	Student
7	Devika Nair S.B.	Student
8	Megha J.S.	Student
9	Abhijith O.	Student
10	Adarsh Mythri D.	Student
11	Amana Rafeeq	Student
12	Nandini	Student
13	Preetha H.S.	Student
14	Abheeshma Mohan G	Student
15	Anto C Das	Student
16	Anu P.S.	Student

17	Fayiz A.K.	Student
18	Sarath R.S.	Student
19	Seena G.	Student
20	Jiji S	Student
21	Aparna J	Student
22	Sumesh S	Student
23	Asha S	Student
24	Nanthu Vijayan V. B.	Student
25	Punnya S Pradeep	Student
26	Keerthi S.R.	Student
27	Amal Shankar H R	Student
28	Arundhathi G.H.	Student
29	Dhanya S Nair	Student
30	Vivek V.M.	Student

### Puttukutti-Taste the Magical Power of success

## PUTTUKUTTI

# Taste the magical Power of Success

**Resource person** 

Sreeraj Parackkal , Training and placement Officer , Bishop Jerome Institute, School of Engineering

Kollam, Date- 19<sup>st</sup> August-2019 Time—11pm Venue—Seminar Hall

Organized by

P.G Department of Zoology and research Centre, Mahatma Gandhi College, TVPM

## REPORT

An Induction Programme on namely' Puttukutti-Taste the Magical Power of success' was conducted on 19/08/2019 at seminar hall on 19/08/2019 ,11 am. The programme was organized by PG Dpt.of Zoology , Mahatma Gandhi College. The seminar was inaugurated by Principal Dr.Sujatha and Presidential address was delivered by Dr.Balamurali RS ,HOD ,Dept of Zoology ,Mahatma Gandhi College.

The resource person was Sreeraj Parackkal ,Training and placement Officer ,Bishop Jerome Institute, School of Engineering ,Kollam.The topic was Puttukutti- Taste the Magical Power of success.The class was a thematic magical spectacle presented through a grandma ,Nani muthassi's fable.He discussed different success strategies in life .

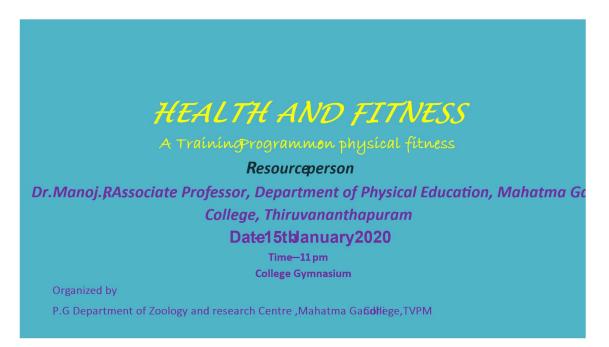
48 students participated the programme. The programme came to an end at 1pm.



2<sup>st</sup>Bsc Bolany 1 Grayathi Jayakuman. S Ist Bac Bo-foncy 2 Assha. S. A Ist Bse Botring Pooja Arcth Ist Bac Botany 4. Simi M.S Ist BSC Botany 5. Altriva. N Ist BSC Botanu 6. Anjana - A.B Ist Bsc Botany 7. Sangeetha . SR 8) Abhivami Gupal I Msc Zodery 9) R.S. Reshma 2 MBr Loobgy 10) Akshaya T.N I Mac Zoolo Si 1) Leksbri B.S I MSc Lorbgy 12) Abhicrami.s Ist De Loology 13) Arathi-D.S Ist De Zoology. 13 Chalya frakas Ist Msc Loology 15) Gropika-S. Thampi I Mse Loology 16) Arga.s I<sup>St</sup> Mse Loology H) Prevating +1. Nair Ist Mse Loology TE Varsha. J.V 256 MSc Loology 19) Azetra Pzems 3rd DL Zoology 20) Reshma Mohar P 300 DC 20 ology ( 2) Abhirami<sup>e</sup>. S.J 3rd Dc Zoologey 22) Athira B.R 3'd De Zoology 23) Deepika A.M 3rd DC Zoology hand 24) Reshma Saji 3rd Dr. Zollogy 25) Glouri M. Nair 3rd Dr. Zollogy 26) Greederi Singh. 329 DL Zoology

3ª DC xoology Asworthy Devi J.S - Antalky 29 1ª De Zoology Vyjayouthy. h 20) 81) 8. Ananthalekshmg. 1 St DL Zodogy 32. Gopikachandran B.S. 1st DC 200logy 33. Nanolaina. M.g 18+ DC Zoology 34, Kavya Santhoff 1stoc Zoology 35. Archana Chandraw M 1st Dc Loology st DC Zoology 86 Archa S.M 37.4 Loho +6.8 I'st DC. Lodogy Anand S. Gizi Ist DC Zodog 36. Nithin Krithman Kill Ist DC zoctogey 37. Ahash kwishna. H reales Ist DC Zoalogg 38. Vikeram Koushna Ist DC Zooloan Ist oc zoolog 39 Alkshay. Bivan snd Dc Zoology 40) Ashtami Anil 41) Abhirsmi B-5 Zoology grol De Devike 43 Durika A-L. 300 00 Zoology 44 Drist Gopcin TSH DC Zoology DRISYA 45 Biney Raj B. R 1St DC Zoology 46) Athera. M.S 2" MBC Loology Grayethor G. Jayan Amsula . S. Soman 48

## **Programme on Health and Fitness**



## Report

Date:15/01/2020

Beneficiaries: Students of Second Semester Zoology

**Objective:** The main goal of this activity is to develop physical competence of students and also help them to lead an active and healthy life style.

**Resource person**: Dr.Manoj.R, Associate Professor, Department of Physical Education, Mahatma Gandhi College, Thiruvananthapuram

**About the Activity**: Fitness training was given to 25 students in the college gymnasium. Dr.Manoj has given a lecture on the need of exercise in daily life .He demonstrated various workouts and trained the students for performing the same. 21 students participated in the programme





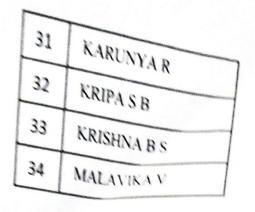






Event ATTENDANCE	STATEMENT	e
Event: Healt	- 1 - 1 - 1	Clark nor
1) Reshma RA	Signature B	Class 2001083
a) Ardra R.S	Loshina	4
3) Sanjana S Nair	Alam	
4) Bhavya·B	to .	"
5) Aachana S	Antom	Y
6) Devika B.L	Peutra	
D Vipitaj UA	K	I
8) Janaki Krishna V	- 0.1	
a) Gavai Nandama V.	Grandanal	
10) Hari Shankon. P	181	11
11) Nandana.V.S	entre ana	,
12) Jyoth C. V	DI:	
13. Dhanush. J.S		
14, Granesh Krishna.R.B	Granach	\$
15) ATHUL S	Atter Departure	
16 Amritha Suresh	Amont	h
17) Sabarikrishna. U.M	IR.I.	
18) Abhishek.A	Alimit	
19, Abhijith.p.s	- totainth	!
20) Gopika. S.S	Coppe	
21) Bhadra Vijay. S	Bade autient	
0 0 0 1, 0 1 0	1 Ft /Yam 7	and the second second

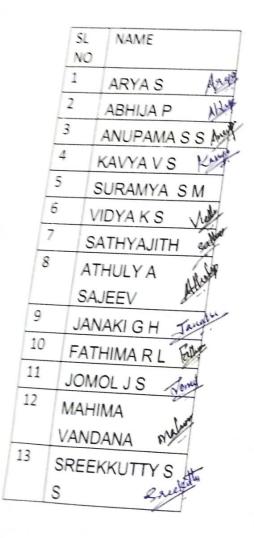
2 സെപ്റ്റംബർ 2019 ഭാഷാവബോധം: പ്രയോഗവും സാധ്യതകളും മഹാത്മാധാന്ധി കോളേജ് , തിരുവനന്തപുരം ഡോ അജിത് ജി കൃഷ്ണ <sub>ക്ല</sub>ാസ്സൂകൾ നയിക്കുന്നത്: June Come LANGUAGE SKILL PROGRAM ംഗറച്ചിലർത്തിരു െസമിനാർ ഹാൾ



# MAHATMA GANDHI COLLEGE, THIRUVANANTHAPURAM P.G.DEPARTMENT OF MALAYALAM & RESEARCH CENTRE <u>ACADEMIC YEAR 2019-20</u>

LANGUAGE SKILL

ഭാഷാവബോധം - അടിസ്ഥാനതത്ത്വങ്ങ





# MAHATMA GANDHI COLLEGE, THIRUVANANTHAPURAM

DEPARTMENT OF MALAYALAM

LANGUAGE SKILL PROGRAM- ONLINE

BASIC CONCEPTS OF LANGUAGE - ഭാഷാവബോധം: പ്രയോഗവും സാധ്യതകളും

SEPTEMBER 2020. <sup>സാധ്യ</sup>തകളും) ORGANIZED HAS SUCCESSFULLY COMPLETED THE LANGUAGE SKILL PROGRAM ON THIS IS TO CERTIFY THAT ..... CONCEPTS OF BY DEPARTMENT LANGUAGE ( ഭാ ഷാ വ ബോ ധം : 0 F MALAYALAM പ്രോ ഗ വും 0 N 3 R D

HEAD OF THE DEPARTMENT 4

PRINCIPAL

# മഹാത്മാഗാന്ധി കോളേജ്, തിരുവനന്തപുരം മലയാളവിഭാഗം LANGUAGE SKILL PROGRAM BASIC CONCEPTS OF LANGUAGE- ഭാഷവബോധം: പ്രയോഗവും സാധ്യതകളും റിപ്പോർട്ട് 2019-20

2019-20 അക്കാദമിക വർഷത്തിൽ മലയാളവിഭാഗം നടത്തിയ ഭാഷാനൈപുണിപ്രവർത്തനം Language skill ആയിരുന്നു ഭാഷാവബോധം: പ്രയോഗവും സാധ്യതകളും Basic concepts of Language) എന്നത്. മലയാളവിഭാഗത്തിൽ വച്ച്. 2 സെപ്റ്റംബർ 2019-നായിരുന്നു പരിപാടി നടത്തിയത്. ഡോ അജിത് ജി കൃഷ്ട ക്ലാസ്റ്റുകൾ നയിച്ചു. മലയാളഭാഷയുടെ അക്ഷരങ്ങൾ. പദതലം, വാകൃതലം, പ്രത്യയങ്ങൾ, സന്ധികൾ, സമാസങ്ങൾ തുടങ്ങിയവ അറിയുകയും അതിന്റെ അടിസ്ഥാനത്തിൽ ആശയവിപുലനം നടത്താൻ പരിശീലിക്കുകയും ഭാഷയുടെ പല വൃവഹാരങ്ങളിലേക്ക് ഇവയെ പ്രയോഗിക്കുകയും ചെയ്യുന്ന രീതിയിലാണ് ക്ലാസുകൾ നടന്നത്. പല എഴുത്തുമാത്യകകൾ കുട്ടികൾ തയ്യാനാക്കുകയും ചെയ്യു 55 കുട്ടികൾ പങ്കെടുത്തു.







മഹാത്മാഗാന്ധി കോളേജ്, തിരുവനന്തപുരം മലയാളവിഭാഗം LANGUAGE SKILL PROGRAM സംസ്കൃതപരിചയ 03 ഡിസംബർ 2019 സെമിനാർ ഹാൾ ക്ലാസുകൾ നയിക്കുന്നത് : ശ്രീ. എൻ. സദാനന്ദൻ നായർ



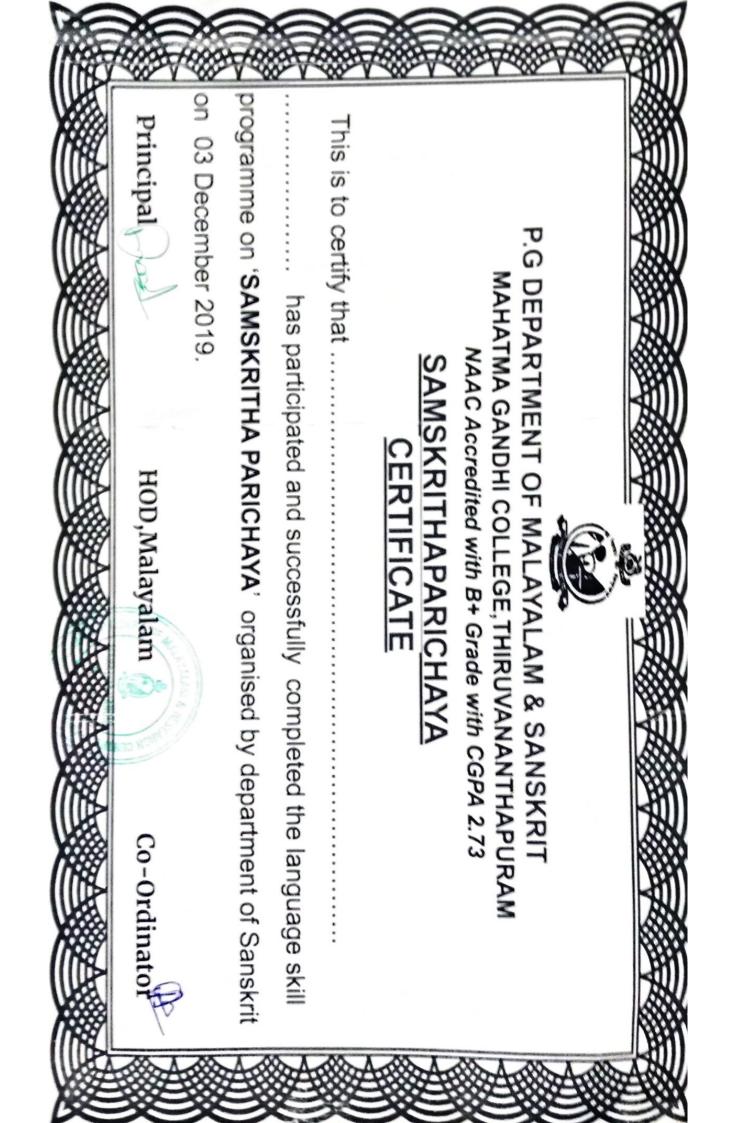
# MAHATMA GANDHI COLLEGE, THIRUVANANTHAPURAM P.G.DEPARTMENT OF MALAYALAM & RESEARCH CENTRE ACADEMIC YEAR 2019-20

### LANGUAGE SKILL

<u>സംസ്കൃതപരിചയ</u>

SI. No.	Name of St	udent
1.	AKHIL.J.S	DEL
2.	AKHIIA.S	Districe
3.	ANCHU.P.V	Anefu
4.	ANJALI.M.N	Argen
5.	ANJANA.J	Properte
6.	ARYA.U.B	Drye
7.	ARYARAJ.A.V	PRU
8.	ASWATHY.C	Becoulting
9.	CHANDANA.P.CHA	NDRAN Chandan
10.	JINI.S.P	Trove
11.	MEENU.M.S. LAL	Meenu
12.	PRASOBHA.P	Paasoblia
13.	PRAVEENA.P	Preyrine
14.	REMYAMOL.L	Romeye
15.	RESMA.S.R	Resma
16.	REVATHY.O.S	Revalue
17.	SREEKALA.P	Szertol
18.	SREELEKSHMI.S.B	Carettesting
19.	VARSHA.S	Savele Savele Varele Vident
20.	VIDYA.V.P.NAIR	> (ident





മഹാത്മാഗാന്ധി കോളേജ്, തിരുവനന്തപുരം LANGUAGE SKILL PROGRAM 2019-20 സംസ്ക്യതപരിചയം- റിപ്പോർട്ട്

2019-20 അക്കാദമിക വർഷത്തിൽ സംസ്പതവിഭാഗം നടത്തിയ ഭാഷാനൈപുണിപ്രവർത്തനം (Language skill) ആയിരുന്നു 'സംസ്കൃതപരിചയം' എന്നത്. മലയാളവിഭാഗത്തിൽ വച്ച്, 3 ഡിസംബർ 2019-നായിരുന്നു പരിപാടി നടത്തിയത്. ശ്രീ എൻ സദാനന്ദൻ നായർ ക്ലാസ്സുകൾ നയിച്ചു. സംസ്കുതഭാഷയുടെ അക്ഷരങ്ങൾ, പദതലം, വാകൃതലം, പ്രതൃയങ്ങൾ, സന്ധികൾ, സമാസങ്ങൾ തുടങ്ങിയവ അറിയുകയും അതിന്റെ അടിസ്ഥാനത്തിൽ ആശയവിപുലനം നടത്താൻ പരിശീലിക്കുകയും ചെയ്യുന്ന രീതിയിലാണ് ക്ലാസുകൾ നടന്നത്. പല എഴുത്തുമാത്യകകൾ കുട്ടികൾ തയ്യാറാക്കുകയും ചെയ്യു. 21 കുട്ടികൾ പങ്കെടുത്തു.

